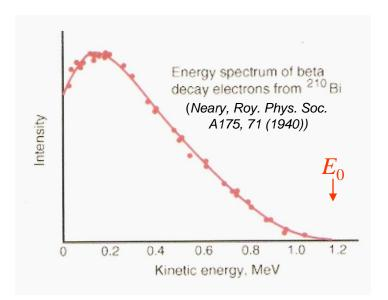
The Long Route to KATRIN – Neutrino Mass in β-Decay (Ernst Otten, Mainz) HAP-meeting 19. 9. 2012

- 1.) Introduction
- 2.) The quiet early phase (< 1980) of neutrino mass search in β -decay
- 3.) The shocking Ljubimov claim of 30eV neutrino mass and reactions to it
- 4.) Mainz and Troitzk: Magn1etically Collimated Electrostatic (MAC-E)-Filters
- 5.) 21st Century: New demands for absolute neutrino mass challenge KATRIN

1.) Introduction: Pauli's pragmatic Neutrino Proposal and Fermi's Weak Interaction

A century ago: Scandalous β -decay: Decay energy missing, momenta and spins not balanced!





1930 Wolfgang Pauli


Encouraged experimentalists to search for hidden, neutral companion of β-particle Should end the mystery by carrying off missing energy, momentum and spin 1/2!

Further properties:

Interaction with matter: Smaller than detection limit at the time Mass: Smaller than known upper limits on $Q - E_0$, possibly 0

HAP 2012 (Ernst Otten)

1934: Fermi:



Ingenious Field Theory of Weak Interaction

- provided perfect description of beta decay kinematics.
- explained by one and the same universal weak interaction constant i) why beta decay is so slow
 - ii) why the cross section for emitted neutrinos reacting with matter is so terribly small ($\approx 10^{-42}$ cm²) that contemporary experiments failed to discover them.

Fermi's theory treats neutrino mass as free input parameter Till today we put in only upper limits, the latest from Mainz and Troitzk¹⁻³: $m_v < 2 \text{ eV}$

Anyway, in the still "Higgs less" old days one had no chance explaining particle masses Physics focused rather on the spectacular properties of weak interaction: parity violation, neutral currents, vector bosons and electroweak interaction

¹⁾ *Mainz:* Kraus Ch, Bornschein B, Bornschein L, Bonn J, Flatt B, Kovalik A, Ostrick B, Otten E W, Schall J P, Thümmler Th, Weinheimer Ch 2005 Eur. Phys. J. C 40, 447

²⁾ Troitsk: Aseev V N, et al. 2011 Phys.Rev. D 84 (112003)

³⁾ Review: Otten E W and Weinheimer Ch 2008 Rep. Prog. Phys. 71, 086201

2.) Early phase (< 1980) of neutrino mass search

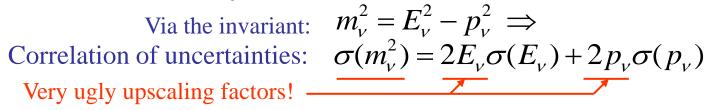
In the shadow of the really big issues, quite a number of dedicated, continuously improving neutrino mass searches were performed over the years Particularly on tritium decay because of low endpoint, 18.6 keV and superallowed type

2 totally opposed approaches shall be presented from this era :

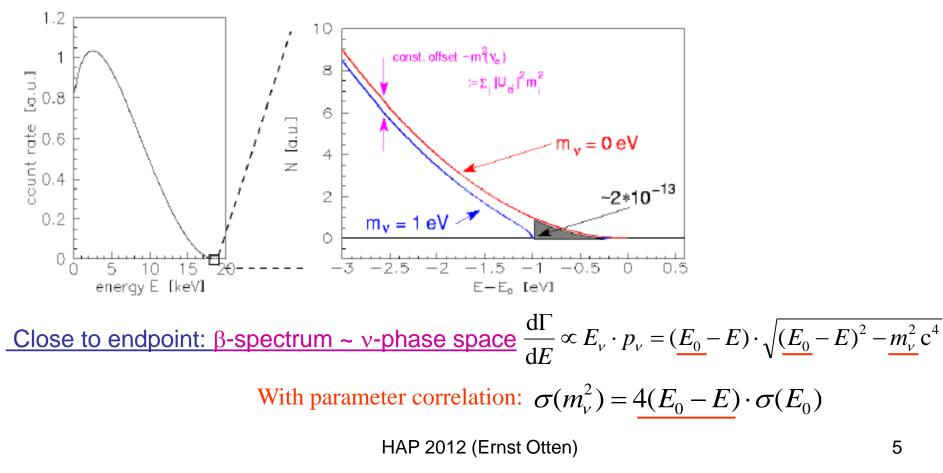
Hamilton's toy: The hemisperical electrostatic filter (Princeton, 1950 – 1953)

Bergkvists perfectionated $\pi\sqrt{2}$ -spectrometer (Stockholm 1971)

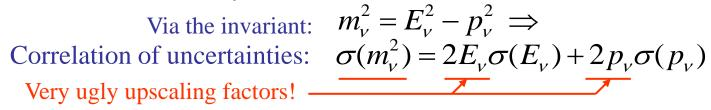
In case of a fairly relativistic neutrino one measures m_v^2



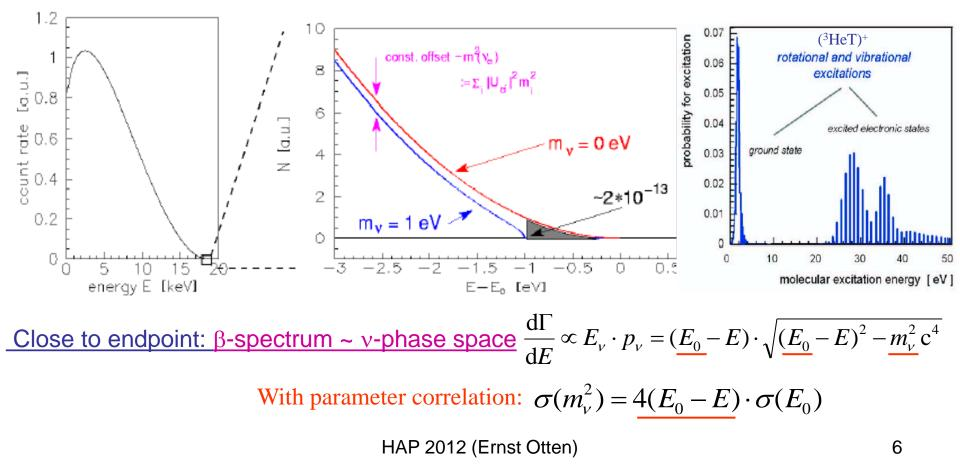
Hence one likes ",slow" neutrinos; To be found only near β -endpoint!



In case of a fairly relativistic neutrino one measures m_v^2



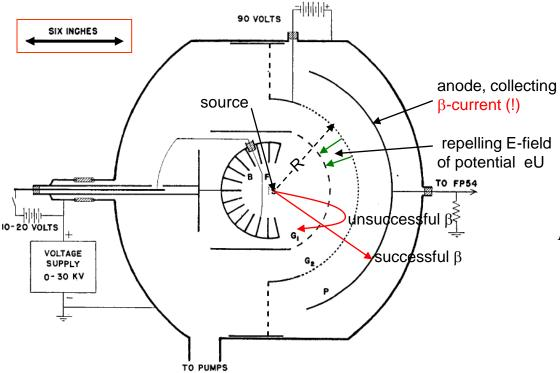
Hence one likes ",slow" neutrinos; To befound only near β -endpoint!



Upper Limits on the Neutrino Mass from the Tritium Beta Spectrum^{*}

DONALD R. HAMILTON, W. PARKER ALFORD,[†] AND LEONARD GROSS[‡] Palmer Physical Laboratory, Princeton University, Princeton, New Jersey (Received August 25, 1953)

The shape of the tritium beta spectrum near the end point has been investigated in a spherical electrostatic integral spectrograph with particular reference to the possible effects of a nonzero neutrino mass. It is shown that the source thickness of 100 micrograms/cm² may be satisfactorily taken into account in the last kilovolt of the spectrum, upon which the results are based. An upper limit to the neutrino mass of 500, 250, and 150 electron volts is found for the Dirac, Majorana, and Fermi forms, respectively, of the beta interaction.



The width of the filter is:

 $\frac{\Delta E}{E} = \frac{\text{source area}}{9\text{R}^2} \approx 0.7\%$

For an infinitely sharp filter and infinitely thin source the collected current is the integral of successful β 's + background:

$$I = C \int_{E \ge |eU|} \frac{d\Gamma}{dE} dE + B$$

$$\approx A((E_0 - E)^3 - \frac{3}{2}(E_0 - E)m_{\nu_e}^2) + B$$

FIG. 1. Schematic diagram of electrostatic beta-spectrograph showing collector P, grids G_1 and G_2 , source S, decharging filament F, and electron backstop B.

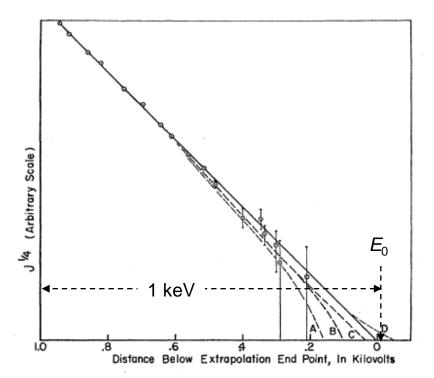


FIG. 3. Fourth root of tritium current plotted against kilovolts below end point. Dotted curves represent curves predicted on the basis of measured resolution and for various neutrino masses and interactions. Majorana, Fermi, and Dirac interactions indicated by (0) (+) (-), respectively. Neutrino mass μ in electron volts.

Curve $A: \mu = 250 (+), 350 (0).$ Curve $B: \mu = 150 (+), 200 (0).$ Curve $C: \mu = 500 (-).$ Curve $D: \mu = 0 (0, +, -).$

Result of Hamilton et al.:

Comparing measured spectrum qualitatively with theoretical spectra, plotted for various neutrinomasses (0, 200 and 350 eV) the authors conclude:

<u>m_v < 200 eV</u>

Comments:

The analysis of data is certainly not up to present standards

But the experimental idea is appealing: Being focussed just to the endpoint region, the simple hemispherical filter combines high angular acceptance with reasonable energy resolution

The result, obtained from this toylike instrument was competitive at the time HAP 2012 (Ernst Otten) Nuclear Physics B39 (1972) 317-370. North-Holland Publishing Company

A HIGH-LUMINOSITY, HIGH-RESOLUTION STUDY OF THE END-POINT BEHAVIOUR OF THE TRITIUM β-SPECTRUM (I). BASIC EXPERIMENTAL PROCEDURE AND ANALYSIS WITH REGARD TO NEUTRINO MASS AND NEUTRINO DEGENERACY

Karl-Erik BERGKVIST Research Institute for Physics, and University of Stockholm, Stockholm, Sweden

Received 23 September 1971 (Revised 13 December 1971)

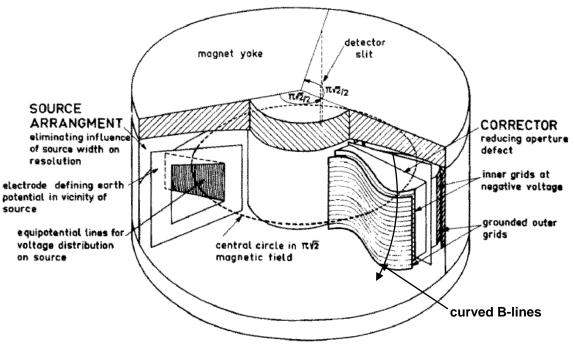


Fig. 3. Basic components of electrostatic-magnetic spectrometer employed in the present investigation of the end-point region of the tritium β -spectrum.



Karl Eric Bergkvist opens the era of professional v-mass seeking

In the light of developing particle physics and cosmology v-mass problem becomes burning

Bergkvist perfectionates the optics of the $\pi \cdot \sqrt{2}$ -magnetic spectrometer to its very limits, improving luminosity by 10³ at still high resolution of 0.1%.

Any parameter is checked by control experiments and analysis.

Final electronic states of the daughter are considered for the first time.

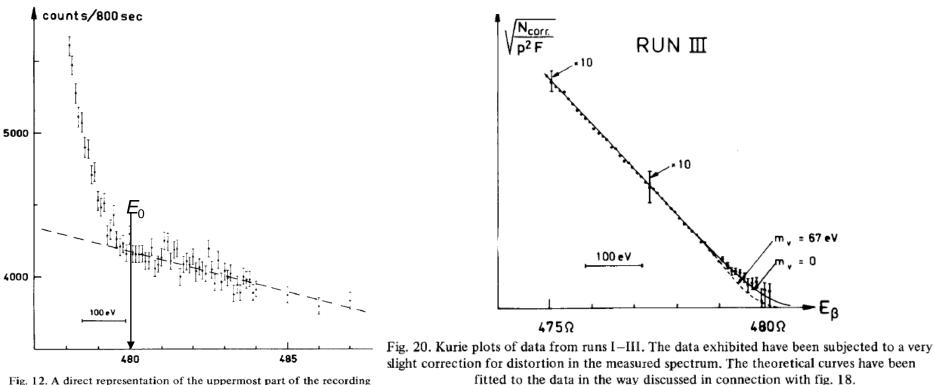


Fig. 12. A direct representation of the uppermost part of the recording Kurie plot of fig. 11.

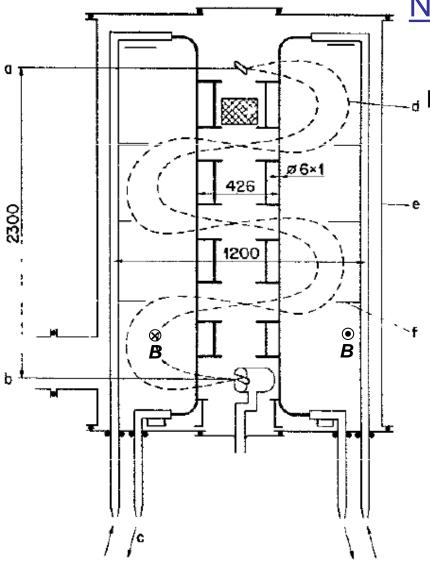
Recorded spectrum and resulting Kurie plot The data clearly separate from the dotted line calculated for $m_v = 67 \text{ eV}$

Aanalysis yields an upper limit: $\underline{m_v} < 55 \text{ eV}$ ($\sigma(\underline{m_v}^2) \approx 3000 \text{ eV}^2$)

Finally Bergkvist emphazises that substantial improvements of this limit would become very hard Nevertheless the show went on:

Present limit on $\sigma(mv^2) \approx 3 \text{ eV}^2$;

expected at KATRIN: $\approx 0.0 \text{ 3eV}^2$



Next scene: Shocking Ljubimov claim

1975 Tretyakov et al.

had developed at Moscow a toroidal magnetic spectrometer imaging the source with still enhanced solid angle and deflection angle

\rightarrow higher luminosity and resolution!

E.F. Tretyakov et al., Izv. Akad. Nauk SSSR Ser. Fiz. 40 (1976) 20; Proc. Intern. Nuetrino Conf. (Aachen, 1976) pp. 663-670.

Figure 9. Cross section of the fIEP spectrometer, adopted from Tret'yakov (1975). Source a, detector b, Water-cooled current loops c, electron orbits d, vacuum tank e, baffles f. Linear dimensions in mm.

In these years interest in v-Mass starts growing:

- Particle physics fills up Quark and Lepton Sector and uncovers their Interaction by Gluons and Weakly Interacting Bosons
- Cosmology develops Big Bang Theory and postulates Relic Neutrinos. Their rest mass might influence Cosmic Evolution dramatically

Phys. Letters **94B**, 267 (1980): AN ESTIMATE OF THE v_e MASS FROM THE β -SPECTRUM OF TRITIUM IN THE VALINE MOLECULE

V.A. LUBIMOV, E.G. NOVIKOV, V.Z. NOZIK, E.F. TRETYAKOV and V.S. KOSIK¹

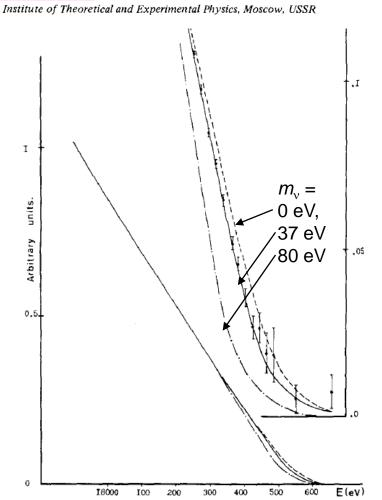


Fig. 1. The measured β -spectrum of tritium (Kurie plot). The results of the χ^2 fit (see text) for different values of M_{ν} for half of the statistics are shown (solid line 37 eV, $E_0 = 18578$ eV; dashed line 0 eV, $E_0 = 18574$ eV; dash-dotted line 80 eV, $E_0 = 18586$ eV).

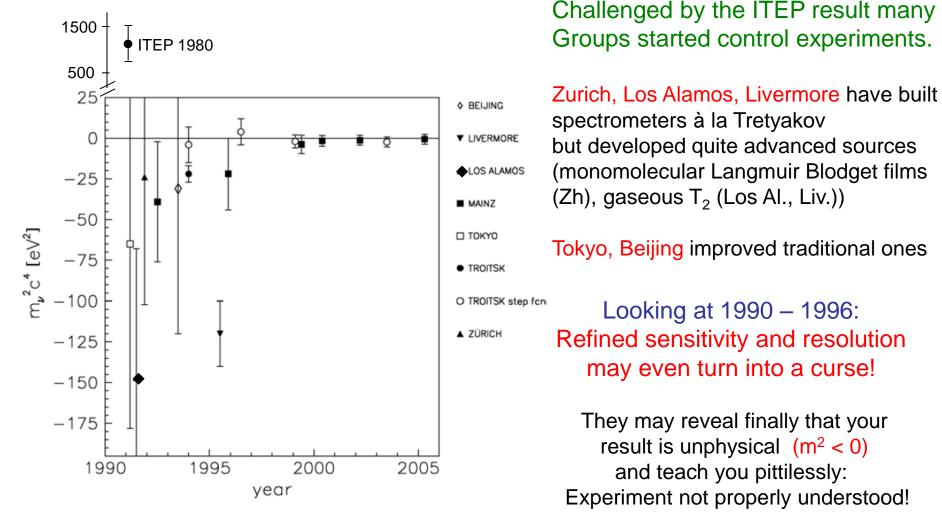
Prima vista, data seem compatible with $m_v \approx 35 \text{ eV}$ excluding zero mass safely. But such plots can be quite deceiving! Striking result was challenged, defended, corrected endlessly (with Bergkvist as main opponent). Retrospect conclusion: Analysis definitely wrong: Energy loss in source overestimated \rightarrow Endpoint 10 eV too high:

Resulting upshift of E_v shifts m_v^2 by correlation: $\delta m_v^2 = 4(E_v) \times \delta(E_v)$

ITEP1987 tritium decay: $\Delta M(T, {}^{3}He) = 18600(4) \text{ eV}$ at the time backed by: $\Delta M(T, {}^{3}He) = 18599(2) \text{ eV}$ (Lippmaa, 1985, cyclotron resonance)

<u>Present</u>: $\Delta M(T, {}^{3}\text{He}) = 18589.8(1.2) \text{ eV}$ (Nagy et al., Stockholm, 2006, Penning trap)

Neutrino mass squared values from T_2 decay from 1990 – 2005



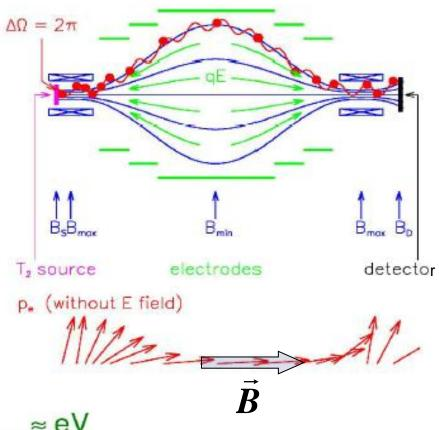
Anyway, everybody has disproved the ITEP result!

In the course of time results tend to converge towards zero mass with dramatically narrowed uncertainenties, due to MAC-E Filters developed at Mainz and Troitsk

4.) Mainz and Troitzk: MAC-E Filters
 Magnetic Adiabatic Collimator with Electrostatic Filter
 Hamilton's toy had proved already: Applying an electrostatic filter to the endpoint region of tritium spectrum yields promising m_v-value
 However, a much more powerful collimation principle was necessary: MAC!

Lobashev V M and Spivak P E 1985 Nucl. Instr. and Meth. in Phys. Res. A 240 305 Picard A et al. 1992 Nucl.Instr. Meth. B 63 345

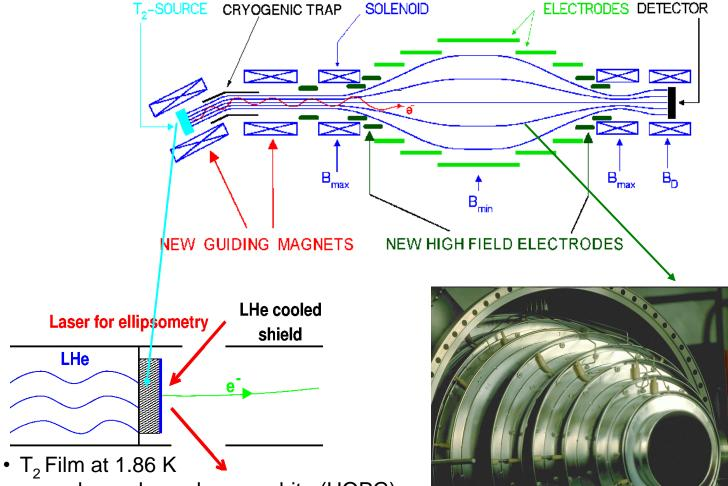
- Two supercond. solenoids compose magnetic guiding field
- Electron source (T₂) in left solenoid
- e⁻ in forward direction: magnetically guided
- adiabatic transformation: $\mu = E_{\perp}/B = const.$
 - ⇒ parallel e-beam
- Energy analysis by //, electrostat. retarding field $\Delta E = E \cdot B_{min}/B_{max} = E \cdot A_{s,eff}/A_{analyse} \approx eV$



Mainz Neutrino Mass Experiment, Phase II (1997-2001)

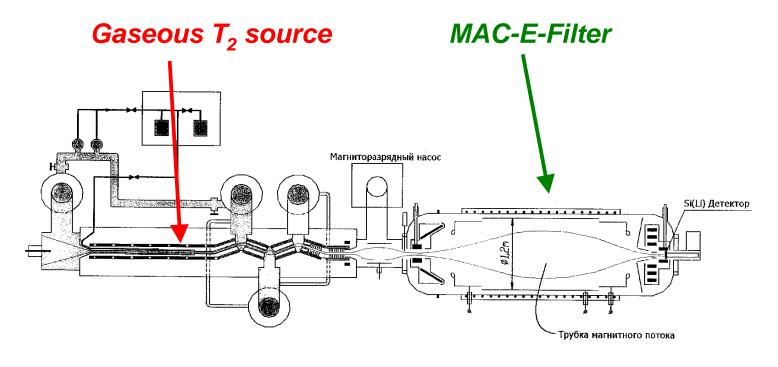
Kraus Ch, Bornschein B, Bornschein L, Bonn J, Flatt B, Kovalik A, Ostrick B, Otten E W, Schall J P,

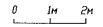
Thümmler Th, Weinheimer Ch 2005 Eur. Phys. J. C 40, 447



- quench-condensed on graphite (HOPG)
- 45 nm thick (\approx 130ML), area 2cm²
- Thickness determination by ellipson of (Ernst Otten)

The Troitsk Neutrino Mass Experiment (1994 – present)

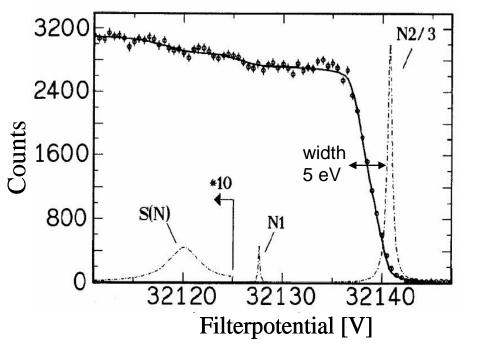




column density: 10^{17} cm⁻²energy resolution: $\Delta E = 3.5 \text{eV}$ luminosity: L = 0.6cm²3 electrode system in 1.5m(L = $\Delta \Omega/2\pi * A_{\text{source}})$ diameter UHV vessel (p<10⁻⁹ mbar)HAP 2012 (Ernst Otten)1

Test of spectrometer resolution at Mainz on ^{83m}Kr conversion lines

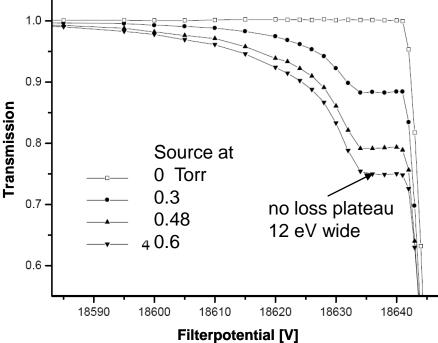
(Picard A et al. 1992 Nucl.Instr. Meth. B 63 345)

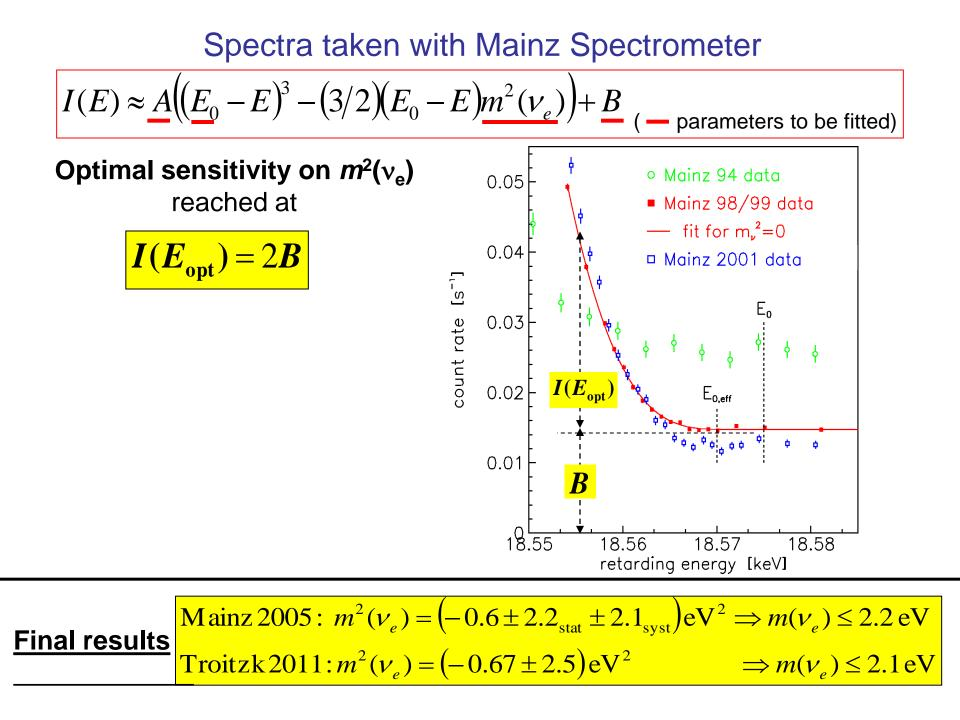


Scan of the N-conversion electron lines of ^{83m}Kr ¹⁸⁵ by an integrating electrostatic filter of MAC-E type. The full line shows the convolution of a sum of Lorentzians with the transmission function, fitted to the data. The Lorentzian components found by the fit are shown by *dotted lines*. The elastic peak of the unresolved N2/3-doublet dominates. S(N) represents qualitatively HAP 2012 (Ernst Otten) shake up/shake off events.

Integral energy loss spectra of monochromatic electrons passing the gaseous T_2 -source at Troitsk at different pressures


(V.N. Aseev et al. 2000 Euro. Phys. J. D 10 39)







Vladimir Lobashew (left) hosting the KATRIN collaboration at Troitsk (2004)20



Vladimir Lobashew † August 3, 2011 Jochen Bonn † August 27, 2012 21st Century: v-Oscillations re-stimulate interest in neutrino mass:

• Demand for sub-eV v-mass sensitivity in β - and $2\beta 0v$ -decay

The new situation: 3 v-flavors (e, μ, τ) created as superposition of 3 mass eigenstates: $\left| v_{(e,\mu,\tau)} \right\rangle = \sum_{i=1}^{3} U_{(e,\mu,\tau)i} \left| m_i \right\rangle \Rightarrow$ Components propagate with different phase velocities $\left(c_{\varphi} \right)_i = \frac{\omega}{k_i} = \frac{E}{p_i} \approx \left(1 + m_i^2 / 2E^2 \right) \Rightarrow$ Wave packet starts beating between different flavors on the length scale $L = \frac{1}{\Delta k} \approx \frac{m_i^2 - m_j^2}{2E}$

 β -decay measures a mean squared mass

$$m_{\nu_e}^2 = \sum \left| U_{ei} \right|^2 m_i^2$$

$$\frac{1}{T_{1/2}^{0\nu}} \propto m_{ee}^2 = \left| \sum_j m(\nu_j) |U_{ej}|^2 e^{i\varphi_j} \right|^2$$

 $2\beta 0\nu$ -decay measures coherent sum of masses sqaured

HAP 2012 (Ernst Otten)

Already at the Erice school in 1997 first ideas for a more powerful MAC-E-Filter were put forward by Mainz and Troitzk.

But only after the firm discovery of neutrino oscillations in 1998 they were heard.


The same year I approached Manfred Popp, director general of FZ-Karlsruhe and convinced him easily that physics needs a new Tritium Beta Spectrometer, 10 times larger in each dimension than the present, 6 m long instrument at Mainz and that this new instrument wouldn't fit neither into the labs nor into the budget of our physics institute at Mainz university.

However, his centre would be the right place with the right resources and with a well known group of neutrino physicists (KARMEN) which could form the nucleus of a large international collaboration

Popp answered right away that he might find the money within a couple of years and encouraged the interested groups to set up a collaboration.

This happened in 2001 at the romantic Burg Liebenzell in the Black Forest where the principal founding groups from Karlsruhe, Mainz, Troitzk and Seattle presented a letter of intent to an international advisory group. Forschungszentrum Karlsruhe in der Helmholtz-Gemeinschaft Wissenschaftliche Berichte NPI ASCR ŘEŽ EXP-01/2005 MS-KP-0501

KATRIN experiment

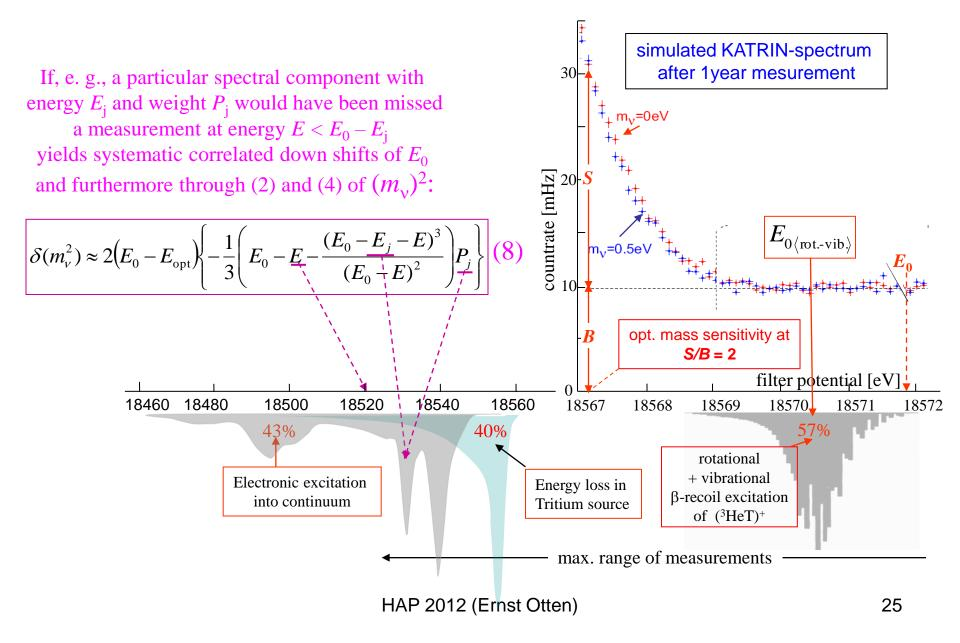


Goal: Sensitvity m(v_e) ≈0.2 eV

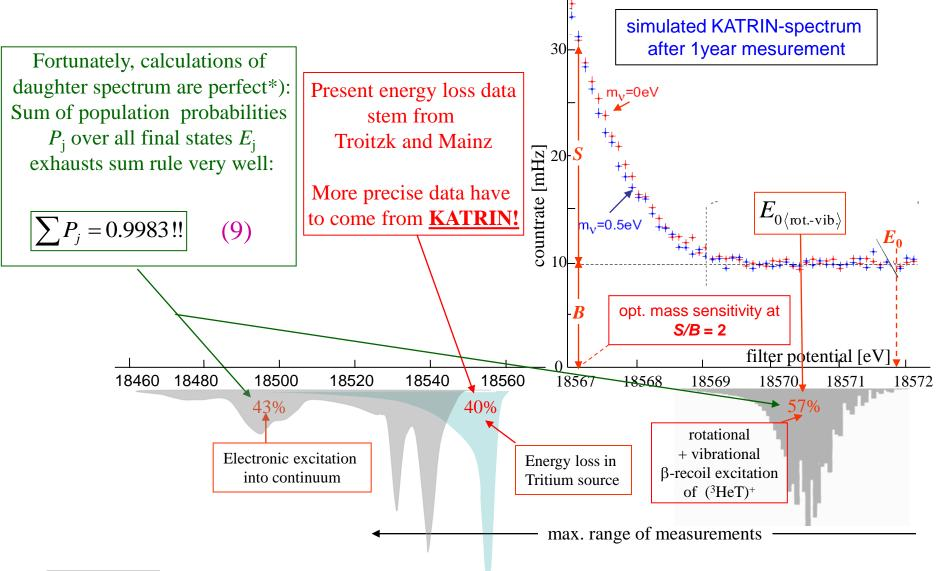
Karlsruhe Tritium Neutrino Experiment at Forschungszentrum Karlsruhe (now KIT)

~ 70 m linear setup with 40 super conducting solenoids

Correlation of final state and energy loss spectrum with endpoint and $(m_{\nu})^2$




Correlation of final state and energy loss spectrum with endpoint and $(m_{\nu})^2$



*) Saenz A, Jonsell S and Froelich P 2000 Phys. Rev. Lett. 84 242

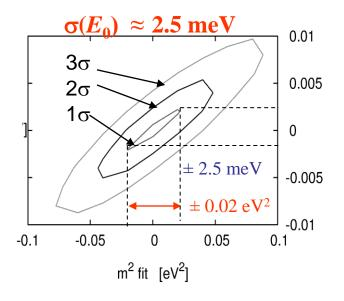
Look into KATRIN Spectrometer, fully lined with electrodes



Control of filter potential

Simulation of 3y measurement at B = 10 mHz predicts 1 σ uncertainties:

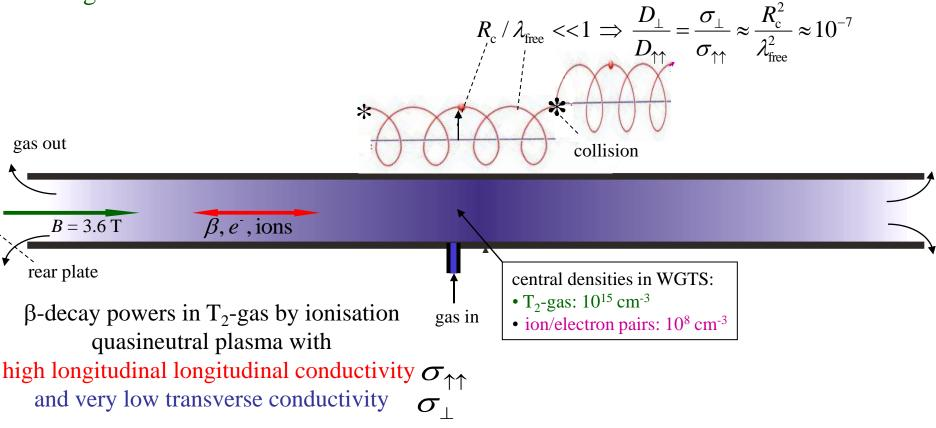
 $\sigma((m_v)^2) \approx 0.02 \text{ eV}^2$



Any **fluctuation of filter** potential in space or time during data taking must be known and controlled precisely! If undiscovered, **systematic downshift of** $(m_v)^2$ occurs:

$$-\delta(m_{\nu}^{2})_{U} = 2e^{2} \left\langle \left(U - \left\langle U \right\rangle \right)^{2} \right\rangle < 0.007 \text{ eV}^{2}$$
$$\Rightarrow \sigma(U) < 60 \text{ mV}$$

Mechanism and consequences of magnetic confinement in WGTS

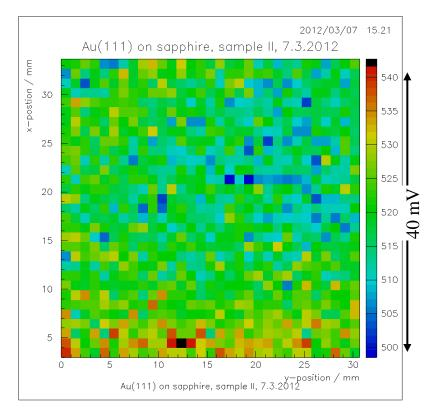


 \rightarrow charged particles have to leave the source along magnetic field lines!

→ electric potential is constant along magnetic fild lines and can be defined by a conductive plate which crosses the flux tube at the rear end of WGTS !

Macroscopic pattern of surface potential of epitaxial gold layer on sapphire

False color plot (30 x30) mm² Full scale 40 mV Taken with Kelvin probe (in Lab atmosphere) Scatter < fluctuation limit of 60 mV!



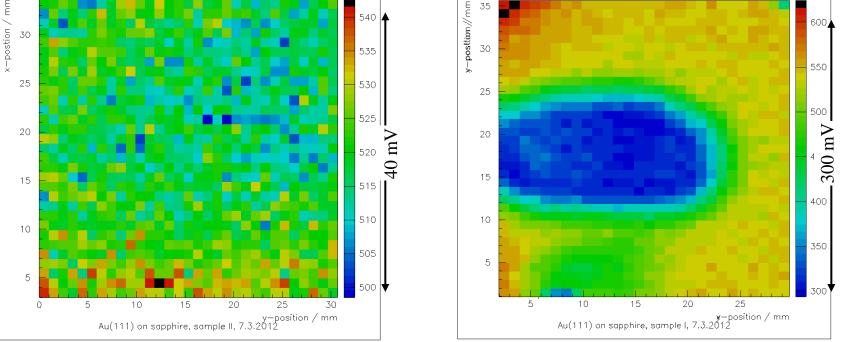
Macroscopic pattern of surface potential of epitaxial gold layer on sapphire

False color plot (30 x30) mm² Full scale 40 mV Taken with Kelvin probe (in Lab atmosphere) Scatter < fluctuation limit of 60 mV!

Sith Kelvin probe (in Lab atmosphere) tter < fluctuation limit of 60 mV! $\frac{2012/03/07}{4u(111) \text{ on sapphire, sample II, 7.3.2012}} Obtained by a slightly careless experimentalist!$

300 mV deep finger print

on the surface potential of gold



Fazit

KATRIN is not only a huge set-up It also requires subtle expertise and care in many details!

Thanks to gracaeful nature for providing us with this tricky ,but still playable neutrino game

Thanks to HAP for encouraging me to play the game further on as senior fellow

Thanks to my KATRIN colleagues for still keeping the old fellow in their playing team

Thanks to the audience in the room for listening patiently up to the end of this nice afternoon